US Electric Utilities & IPPs The 18 Key Themes for 2018

Julien Dumoulin-Smith

Research Analyst

MLPF&S

julien.dumoulin-smith@baml.com

+1 646 855 5855

Jerimiah Booream, CFA

Research Analyst

MLPF&S

jerimiah.booream@baml.com

+1 646 855 2109

Antoine Aurimond, CFA

Research Analyst

MLPF&S

antoine.aurimond@baml.com

+1 646 855 2681

Nicholas Campanella

Research Analyst

MLPF&S

nicholas.campanella@baml.com

+1 646 743 2122

Josephine Moore

Research Analyst

MLPF&S

josephine.moore@baml.com

+1 646 855 1470

Stuart A. Allan

Research Analyst

MLPF&S

stuart.allan@baml.com

+1 646 855 3753

Bank of America Merrill Lynch

10 January 2018

BofA Merrill Lynch does and seeks to do business with issuers covered in its research reports. As a result, investors should be aware that the firm may have a conflict of interest that could affect the objectivity of this report. Investors should consider this report as only a single factor in making their investment decision.

Refer to important disclosures on page 39-44. Price Objective Basis/Risk on page 34. Analyst Certification on page 37.

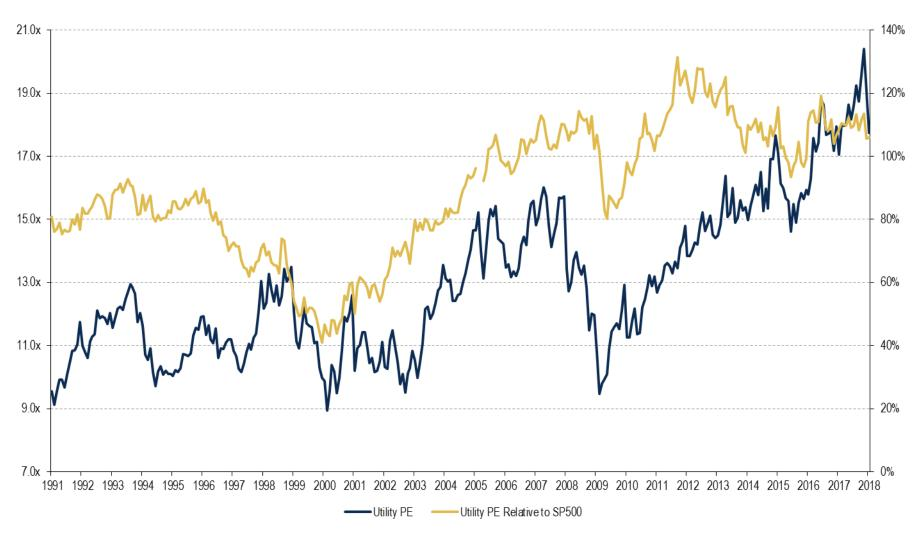
l lear thorized redistribution of this rea



Macro Valuation Summary

Utility FY2 PEs vs. S&P 500



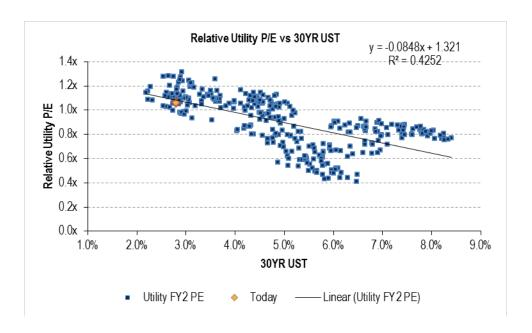


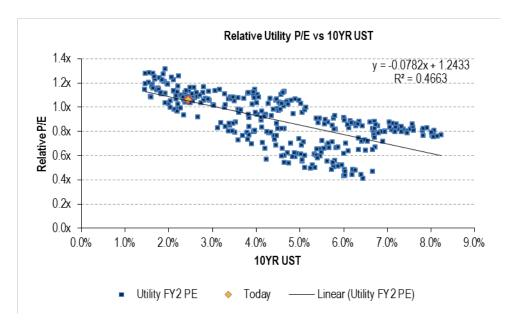
Source: Bloomberg

Relative Utes PEs vs. Interest Rates – Looking fairly valued



 Valuation for sector, when adjusted for the relative position of the S&P remains largely inline with historical norms despite meaningful re-rating throughout 2017.





Source: Bloomberg



Top Sector Calls

American Electric Power (AEP) – BUY



- Among best positioned utilities for the long term
 - Best in class EPS growth for a large-cap utility with limited holding company debt
 - Diligent management has resulted in among the best positioned utilities for the long-term.
- We anticipate management's grid-focused strategy on transmission to persist, with execution on renewables boding well.
- We emphasize our continued confidence in the wider Wind Catcher wind and transmission project
 - Street estimates and expectations continuing to sizably discount the project viability.
 - We believe at least a portion (wind or transmission) will materialize and could still be owned by AEP under build and transfer.

Entergy Corp (ETR) – BUY



- We expect 2018 to prove the turnaround for shares as recent de-risking of its core utilities resulting in a likely meaningful upward revision in earned ROEs
 - Could push estimates toward the higher end of its EPS guidance range if not higher.
- Clarity pending on final resolution on the fate of its nuclear portfolio still forthcoming in 2018, we believe settling the potential size of liabilities to rid itself of much of the portfolio could cause shares to re-rate
- Shares have been dragged down of late principally on ill-conceived screens on exposure to tax reform,
 - We are seemingly less concerned seeing the \$0.10-0.15/sh impact expected by much of the Street.

Xcel Energy Inc. (XEL) – BUY



- Strong opportunities and relatively conservative management guidance provide upside to top end of overall EPS guidance range
- We see clear delineation for EPS and rate base growth at the high end of current guidance.
- Progress on Southwestern Public Service (SPS) wind projects, most recently with a favorable settlement in New Mexico and Texas despite doubts, we see concerns largely abated.
- Upside scenario from the Colorado Clean Energy Plan seems to be moving along well; this remains future source of incremental project announcements
- While declining wind equipment prices may seem like a headwind, we see plenty of opportunity to backfill any capex declines with 4Q results and beyond
 - Management has shifted significant distribution spending in to outer years to make space for new wind projects.

Exelon Corp. (EXC) – BUY



- Expect shares to benefit particularly in 1H
 - Meaningful estimate revisions of tax reform
 - Positive revisions to largely regulated capex should reset EPS higher along with potential for positive trend on earned ROE expectations for acquired POM subs
 - dividend growth will be accelerated with 4Q results as well
 - legislation in NJ as soon as this coming week bodes well for EPS revisions too
- Fundamentals for Power widely remain a lingering concern, but company is de-risking
 via both contracts and portfolio sales; expect more to come with latest updates on SOP
 & balance sheet geography providing good update on 4Q
- Retail remains the backdrop and we expect the willingness to apply yet higher multiples to companies like NRG could yet migrate to Exelon.
- Expect a particularly potent 1Q between utility, power, and corporate tax tailwinds.

Consolidated Edison (ED) – BUY



- We see a skew towards positive earnings revision vs the Street with no Buy ratings on shares either boding constructively as well
- A potential to pivot toward more meaningful growth into 2018 and 2019 on the back of the latest midstream and renewable investments
- Ability to earn its ROE on a stepped up equity base equal to maximized authorized level (eg: More authorized net income at the core ConEd Utility in NYC)).
- Given management's ability to historically earn (and beat) its ROE and the latest changes in the NY PSC composition, we believe this is no longer the discount once thought.
- We believe investors fail to appreciate longevity of investment into the 2020's in light of meaningful, concentrated retirements in NYC metro area given new air regs & Indian Point nuclear retirement.
- We add to our conviction on shares here given the underappreciated longevity of conservatism
 by management.

Eversource Energy (ES) – Underperform



- We see shares as principally pressured from an increasingly risky project prospect for its key Northern Pass transmission line
 - Additional costs from undergrounding the project through NH could yet stymie success.
- With 7% EPS at risk without the project, this could be a meaningful setback for shares should it fail to be awarded the project
- Market is seeking utilities with confidence in longer-duration of capex investment profile
 - consecutive years of capex revisions to scramble to fill delays in projects leave us less confident despite its nominally higher EPS growth aspiration of 5-7% versus peers.

DTE Energy Co. (DTE) – Underperform



- Applying a (1x) premium to peers for both utilities and ascribing an inline EV/EBITDA for the midstream business, we still see shares as pricey.
- We see the latest updates at EEI as reconfirming our concerns around achieving stated midstream targets
 - A doubling down on the Nexus project is now firmly embedded in the base plan
 - This leaves us concerned of the need to replace these earnings with acquisitions to hit consolidated earnings targets.

Pattern Energy Group (PEGI) – Underperform



- We see the core of our concerns around the YieldCo sector as manifesting itself in shares of Pattern Energy
- Management has cornered itself strategically into a position with a 100% dividend payout ratio as well as substantial 5x Net Debt/EBITDA.
- The question remains whether the use of non-amortizing debt as a strategic approach to addressing its high payout ratio will assuage concerns?



18 Themes for 2018

Theme #1: Further dealmaking more difficult



- Expect a slowing of dealmaking across the sector as companies focus on deleveraging and organic growth prospects, specifically amongst large cap regulated utilities
- Canadian deal making faces challenges previous deals were predicated on low domestic interest rates and high leverage
 - EMA and FTS have stated they will focus on deleveraging after hitting their leverage targets
- Tax Reform only further disincentivizes LBO type deals with deductibility cap
- Removal of bonus depreciation allows ratebase CAGR's to be front end loaded

Theme #2: Poised to delever



- Utilities likely to work towards more manageable FFO/Debt metrics with less of a tax runway than previously anticipated (no bonus depreciation) negatively affecting FFO
- Tax reform broadly brings down total cash flow given the limited existing cash taxes
- Applicability of NOLs and minimums on cash taxes remains a key consideration

Theme #3: Ratebase is going higher



- Expect utilities to offer up better earnings growth rates with 4Q results now that bonus depreciation has gone away, particularly on near-years
- Look for companies to seek regulatory accounting to net out immediate refunds involved in rates
- Deferred taxes in rate structures opens the question for equity or debt replacement allowing for a potential positive
- Companies with stronger balance sheets could seek customer refunds on a more accelerated schedule – initial datapoints suggest a 20-40 year refund period

Theme #4: Filtering back the tax benefits



- We as well as many across the Street continue to largely assume immediate refunds back to customers of tax reduction without even any transient benefits to earned ROEs for those in stayouts, etc.
- Some utilities may be reluctant to directly refund back to customers before ensuring they earn at least their authorized returns
- Some companies have alluded to a potential refund via ROE sharing bands
- Delaying the refund to smooth out bills another novel angle to limit aggregate bill impacts – ETR could prove a beneficiary here in particular.

Theme #5: Finding new tax equity



- We expect utilities to return to owning stakes in solar projects principally to absorb tax attributes in future as bonus depreciation tailwinds roll off
- Core cash tax appeal of investments given premium returns vs. lower perceived quality
 of earnings due to one-time benefits of solar ITCs will remain a debate
 - Could this displace in part BEAT-related tax equity capacity concerns of the financial sector?
- Less concerned on impacts of the big tax equity players, particularly NEE; we look for SO to continue to pursue pivot towards tax equity with 4Q financial plan rollout

Theme #6: Sale of renewable assets



- Following the latest relative peak in renewable valuations we expect companies to pursue asset sales of their portfolios given the limited EPS contributions
- Companies to watch include D, SO, SRE and EXC. SO has already discussed this trend with SRE likely the next candidate ahead of the a \$6.1Bn equity need
- EXC recently opted to monetize the bulk of the equity value of its contracted renewables business through a debt deal rather than monetizing down its equity interest over time
- Peers could following this strategy of selling down slices of the business over time in an effort to trigger the recapture window

Theme #7: Selling utility subsidiaries too



- Following SO's accretive sale to SJI, we see prospects for others to follow. AEP has
 indicated a desire at times to evaluate a sale of its Kentucky Power business
- Selling utility HoldCo businesses could address de-leveraging with relative multiples allowing for meaningful equity returns

Theme #8: Water Diversification continues



- Companies could continue to diversify into water utilities via organic efforts as well as smaller platform acquisitions – ES a leader here
- Water trends mirrors efforts by pure regulated electric utilities to expand into gas as seen in recent years
- Relative valuation makes it more difficult to see consolidation outright with water P/Es
 already trading 50% higher than that of electric utilities
- Municipal ratebasing programs are very hard to scale up despite the attractiveness of acquiring at 1.0x ratebase asset multiples. We see bulk of consolidation as tied towards big premiums for existing private platforms.

Theme #9: Stationary storage as a tag-along



- Investors anticipate storage project deployment for some time 2018 could be a true turning point with recent data showing costs below \$300/kW-hour (utility scale)
- We believe most bids into renewable request for proposals (RFPs) in 2018 will be paired with storage options
- Given saturation issues in Southwest and California offering a storage complement may become a requirement
- NextEra Energy Resources will include a storage option in all of its upcoming bids from now on

Theme #10: Solar shines brightly as costs cave further



- "commence construction" language could de facto extend the Solar investment tax credit (ITC). Remains the most important renewable datapoint under new administration; will be viewed as a 'technical' update?
 - Would add further years of latitude to construction schedules
- If 4 years were added to construction schedules (as it was for wind) this would be a significant driver of future demand; could see a two-year extension consistent with original guidance for wind industry
- There is further potential to include storage products in the commence construction language
 - Could create incentives to size solar installs to batteries as stationary storage becomes principal motivator for niche of installs
- On the solar side, recent data points suggest \$800-900/kw on the utility side for 2019
 - Following cost inflation in 2017, we would expect this to reverse again

Theme #11: The FERC to address authorized ROEs



- The Federal Energy Regulatory Commission is poised to finally address transmission authorized ROEs
- Likely will lower ROE to low-to-mid 10% range with 'base' slightly above distribution average at 9.7%
- Could drive negative revisions for companies exposed to generic regional ROE in the Midwest ISO (MISO) and New England (ISO-NE)
- While FERC 1000 is largely irrelevant, the success of NextEra recently suggests potential for further transmission wins via the Clean Line Energy stake
- We see the efforts around the FERC NOPR as being largley limited to energy price formation implementation – largely in PJM (somewhat reflected already)
- We don't *necessarily* expect meaningful review of capacity markets

Theme #12: Wind gets even bigger



- Mega wind projects should get approval this year into the final year of 100% PTC in 2020
 - XEL and AEP's efforts for 1GW and 2GW+ proposals are indicative
- We see capex reductions into 4Q results on wind spend. Watch NEE/AGR for updates and we note more cautious for companies like LNT where negative revisions reduce ratebase
- Prospects for wind pricing decline still could reach 10-20% on top of 30% in 2017
- Key unknown is how 80% and 60% PTC will play out in 2020 look for updates with 4Q

Theme #13: Offshore wind goes critical



- The upcoming Massachusetts RFP is set to select the max 800MW form factor for offshore wind
- The larger question is what the return on Equity will be given limited participants
 - We note NEE has emphasized risk profile is outside of risk tolerances
- Declining Cost curve is important to watch. Prices are well south of 100 Euros/MWh in Europe
- Transmission impediments across the Northeast and New England bode well for offshore efforts
- New York and New Jersey are key to watch, with North Carolina up next

Theme #14: LNG get going again



- We expect a return to contracting with new parties for long-term offtake of LNG from US facilities
- Our focus is on China in light of the MOU with Cheniere Energy
- This remains among Chiniere's top efforts in 2018 to convert this arrangement into a firm offtake at Corpus Christy Train. We could see others follow as well.

Theme #15: IPPs become retailers



- Expect the distinct decline in focus on power fundamentals for the IPPs to continue to decline; redefining business as 'Gentailers' rather than really IPPs.
- 2018 could be a turning point for IPP and power business model to shift toward income and a true return of capital – returning FCF to shareholders
- Theoretical dividend yield (assuming 50% payout ratio) could be quite competitive
 - We do not see dividend yields in the high single digits akin to YieldCos however, given need for flexibility, but still competitive vs Utilities in mid-single digit range
- We also look to moderate expectations around any meaningful re-rating of sector.
 Execution will still be the most important
- We still see an increasing focus on retail trends from NRG/VST/EXC

Theme #16: Power markets peaking



- Resurgence in power prices across regions will likely reach pinnacle in 2018
- PJM and ERCOT are both poised to peak out, albeit not necessarily meaningfully turn over
- PJM should see upside from energy price formation through 2018
 - First, the DOE NOPR, secondly, the potential for thermal coal prices to peak in 2018
- New England more cautious. Capacity compensation shifts should bode poorly for pricing
 - Question is how much capacity would retire under reduced compensation framework
- New England and New York power markets likely driven by gas basis shifts from shale gas

Theme #17: Coal retirements will still come?



- We expect continued coal plant retirement announcements
 - There is still a sizeable chunk of operating capacity that failed to clear PJM capacity auction in 2019/2020
- While the First Energy Solutions (FES) portfolio has been in focus for PJM, we do not expect a filing to lead to immediate retirements
 - Davis Besse and Sammis have risks to continued operations
- We see regulated utilities announcing incremental coal plant retirements or accelerations, particularly given wind pricing declines
- Shifts in air quality targets are too late for many plants; only a few states with meaningful remaining air quality targets left in Western US
- Pending litigation on the Clean Power plan is taking longer than anticipated.
 - A failure from the Trump admin to re-promulgate a revised clean power plan is stoking early fears of a decision left to future admins

Theme #18: Could load get going?



- Continued economic backdrop and modest improvements in forecasted load make real demand growth a prospect
- While EV growth remains a relatively small potential impact, the focus on manufacturing could drive continued load growth
- ETR and FE could be principal beneficiaries.
- Decoupling for PEG is still a potential in latest case as pursuing energy efficiency projects remains a key strategic goal for NJ – and hence for PEG to be aligned with other interest groups.
 - We expect other utilities to continue to pivot towards decoupling whether gas or electric

Ratings and Prices for companies mentioned



Stocks mentione	d			
BofAML Ticker	Bloomberg ticker	Company name	Price	Rating
AES	AES US	AES	US\$ 10.72	B-1-7
AEP	AEP US	American Elec Power	US\$ 69.57	A-1-7
ED	ED US	Consolidated Edison	US\$ 80.96	B-1-7
DTE	DTE US	DTE Energy	US\$ 104.37	B-3-7
ETR	ETR US	Entergy Corp.	US\$ 79.09	B-1-7
ES	ES US	Eversource Energy	US\$ 61.21	B-3-7
EXC	EXC US	Exelon Corp	US\$ 37.99	B-1-7
PEGI	PEGI US	Pattern Energy	US\$ 21.48	B-3-7
XEL	XEL US	Xcel Energy	US\$ 46.11	B-1-7
Source: BofA Merrill Lynch Global Research				

Price Objective Basis and Risk



AES (AES)

Our price objective is \$13.00 and is based on a sum of the parts analysis applying a blended valuation approach, the summation of 1) EV/EBITDA approach across global generation assets. We use an 8.0x group multiple for US IPPs and apply a 1.0x discount to Southland assets given construction delays, and a 2.0x premium for US distributed generation for further growth expectations. In Asia, we apply a 7.0x multiple to Masinloc and Muong Dong given USD contracted cash flows, and 6.0x multiple at OPGC II given construction concerns. 2) the mtm value of publicly listed LATAM subs as well a P/E methodology for US regulated utilities of 18.0x including an inline multiple at IPALCO and 1.0x discount at DPL given the only slightly positive equity value. We assume asset sales for DPL as well as Elsta in our valuation of \$300/kW and \$200/kW respectively. Downside risks to our price objective are negative regulatory outcomes in the US, international currencies devaluing against the American Dollar, and expensive M&A acquisitions impacting value and a reduction in emerging market power demand growth. Upside risks are positive regulatory outcomes, emerging market growth, and Dollar weakness vs EU FX.

American Electric Power (AEP)

Our price objective of \$83 is based on SOTP analysis. We ascribe a peer forward P/E multiple (18.9x) to its vertically integrated utilities, a 1x premium to its T&D utilities, and a 2x premium for its transmission-only Utilities segments, which is appropriate given varying risk profiles vs. peers. We also ascribe limited value to the remaining Genco valuation (\$1/sh, based on \$/kw values on the plants in line with appropriate transaction values) and to the nascent renewables business (\$2/sh), based on a 3x discount to peer P/E multiple given uncertainty. Finally, \$1.5/sh for the \$4.5B Wind Catcher project based on 10% ROE discounted back two years at 50% probability due to uncertainty.

Downside risks to our price objective are1) regulatory outcomes are less favorable than expected, which could result in reduced ROE, 2) large capital intensive are subject to delays or cost overruns, which can change the return profile, 3) natural disasters or catastrophic events can affect system reliability and are subject to regulatory cost recovery risk, 4) utilities are subject to interest rate risk to fund their business, which affects cost of capital, 5) commodity risk affects the generation business margins and indirectly affects the regulated business as a pass through cost, 6) consumer advocates are focused on bill inflation, which can affect regulatory outcomes, 7) non-regulated businesses are inherently more risky and subject to execution risk and commodity variation.

Consolidated Edison (ED)

Our \$92 price objective is based on a sum-of-the-parts analysis applying premiums and discounts to the regulated group multiples (21.5x/18.0x for gas/electric respectively). We give a 2.0x P/E premium to the peer regulated multiple at CECONY given its rate certainty, but also more upside should the company be able to outpace its allowed return in the later years of its three year rate case cycle.

We apply a discounted PE for infrastructure projects given the lack of clarity around the capital structure.

Downside risks: ED, like all utility stocks, is also sensitive to changes in the market level of interest rates. Utilities historically underperform if bond yields rise, and outperform when they fall. Furthermore, ED is a bellwether utility and has historically outperformed during market uncertainty as a large liquid "flight to safety" stock. Further downside risks are the inability to recontract storage, adverse regulatory outcomes, a deteriorating regulatory environment, or unforeseen disasters such as the Harlem gas explosion.

DTE Energy (DTE)

We value DTE Energy at \$112 using a SOTP approach. Given the difference in earnings strength, growth opportunity & risk profile, we divide the business into the utility and the non-utility segment.

We value the utility segment on a 2019E forward P/E multiple basis and the non-utility seg. on a 2020E forward P/E multiple basis. For the utility segment we apply a 2x premium to our reg. utility peer multiple of 18.4x and a 2x premium to our gas peer multiple of 21.6x. We apply a 2x premium to both utilities given strong reg. environment & capex opportunities. We subtract out Corp & Other expense excl. interest rate using 20x multiple.

Price Objective Basis and Risk



For P&I, we apply a 8x EV/EBITDA multiple (in line with peers) to reflect both the lower equality of these earnings an opaque disclosures. We value the reduced emissions fuel (REF) tax credits separately using a DCF methodology at 6% discount rate, given relatively secure nature of REF earnings. For Gas Storage and Processing (GSP), we apply an in line multiple of 12x EV/EBITDA, weighing EBITDA from yet to be allocated capex at 50% given execution risk (we also take out 50% of related debt). For Energy trading we ascribe a multiple of 4x 2020E EV/EBITDA (in line with peers) to reflect the uncertain nature of the earnings.

Upside risks to our PO are capex expansions, higher authorized ROEs, & strong performance in the ET segment. Downside risks are interest rate hikes, execution risk on capital spend, and less favorable regulatory environment.

Entergy (ETR)

Our \$89 PO is SOtP based. We assign P/E multiples (peer multiple of 18.7x 2019E on most segments, 1x discount on ETR Arkansas (given historic issues) and on Texas (ongoing risk from rate cases), and strip out 50% of the holdco debt given leverage at the parent. The Merchant business is also added as a DCF (10%, no terminal).

Upside risks:1) Regulatory outcomes or earned ROE's could improve 2) rate making mechanisms could change in the future 3) Additional riders and capital trackers can improve ROE 4) weather can affect operations and earnings. 5) lower interest rates improve cost of capital 6) Consumer advocates or utility staff may focus less on issues that challenge the company ROE 7) Improving safety would be viewed positively in regulatory relationships. 8) ETR is planning to largely exit the competitive business (primarily nuclear), which will reduce volatility of earnings if no issues arise

Downside risks: 1) Regulatory outcomes or earned ROE's could worsen 2) Rate making mechanisms could change in the future 3) Failure to get trackers or ROE adjustment mechanisms could hurt realized ROE 4) weather can affect operations and earnings. 5) Interest rate risk affects cost of capital 6) Consumer advocates or utility staff may focus more on issues that challenge the company ROE 7) ETR has had safety issues in the past, which have affected regulatory relationships and company liabilities. 8) Exit from the competitive business could present unforeseen challenges

Eversource Energy (ES)

Our sum of the parts based price objective of \$62 uses P/E multiples on 2019E earnings. For electric utilities we use a 18x P/E in line to the peer multiples of 18x, reflecting unfavorable regulatory environment, but meaningful capex opportunities. For gas, we use a 21.5x multiple, in line with peers, reflecting meaningful infrastructure modernization spend, offset by downward pressure on earned ROEs. The valuation also includes a 50% probability of approval for Northern Pass at this point, given the clear risks in execution, and provides value for ES acquisition of Aquarion at a 25x multiple in line with peer multiples for water companies, which trade meaningfully above electric and gas utilities. We take out 50% of parent debt, and 50% of interest to accurately reflect parent leverage. Upside risks to our price objective are meaningful progress on NP permitting on the state level as well as further clarity on rates cases on the federal and state level, and additional capex upside. Downside risks are continued risk in final Mass RFP project selection for Northern Pass, worsening of the regulatory environment in CT, MA, NH, as well as delays in capex spend. There may be milder 2018 EPS guidance and 2017 results, weighing on investor expectations as well.

Exelon (EXC)

Our \$45 PO is based on a Sum-Of-The-Part valuation (SOTP) of the Utility and Generation segments.

Our Utility valuation is based on applying a P/E multiple to our EPS estimates. Our base P/E multiple is based on the average 2019E P/E for large-cap regulated utilities. We apply an in-line multiple for Pepco and BGE. We apply a 1.0x premium to ComEd to account for formulaic rates and decoupling on the distribution business which aids in earnings predictability. We also apply a 1.0x premium to PECO to reflect its superior regulatory environment and consistent ROE overearning.

Price Objective Basis and Risk



Our Generation valuation is based on a 2020E SOTP. We start with our EBITDA estimates at each segment and capitalize them at an 8.0x base multiple (based on the long-term average forward EV/EBITDA in the sector) to which we apply a premium/discount based on our views of the specific region and portfolio.

Upside/Downside risks: 1) the company may or may not experience adverse regulatory rulings in its future rate cases, 2) Rate making mechanisms may or may not change in the future, 3) the company may or may not experience an increase in the price of key inputs such as natural gas and coal 4) the company may or may not experience a decrease in wholesale power prices 5) the company may or may not have to deal with stricter environmental or safety regulations 6) the company may or may not be able to access capital markets, 7) the company's operations could be materially impacted by weather events.

Pattern Energy Group (PEGI)

Our \$19 PO is based on a 50/50 weighting between a DCF valuation and a drop-down valuation.

Main assumptions in our DCF are:

- 7.52% cost of equity on a CAPM approach (using 2.5% risk free rate, 5.5% equity risk premium, and 0.91 adjusted Beta)
- Cash SG&A expense of \$51 Mn in 2017, increasing at 1.0% per year.
- \$5 Mn annual recurring O&M savings by 2018, \$10 Mn by 2019, and \$15 Mn from 2020 onwards
- \$10 Mn annual recurring corporate savings from 2019 onwards

Main assumptions under our drop down approach include:

- 1,500 MW of assets are dropped down
- A target payout ratio of 80%
- A 7.8% required yield based on the 2019E dividend yield for the YieldCo peer set plus a 100 bps discount to reflect the uncertainty around the devco business.

Upside/Downside risks are 1) the company may or may not be able to make accretive acquisitions to fuel growth, 2) the company may or may not be able to access capital markets at favorable terms, 3) the company may or may not be able to successfully develop new projects, 4) the company may or may not be able to implement its full cost savings plan, 5) the company may or may not be able to grow DPS at the targeted growth rate, 6) the company may or may not be able to sustain its current dividend levels, and dividend yield could increase, 7) the company's operations could be materially impacted by weather events.

Xcel Energy Inc (XEL)

Our PO is \$54. We value Xcel Energy using a sum of the parts (SOTP) approach. Given the difference in geography, earnings strength, growth opportunity and risk profile, we divide the segments by subsidiary.

We use 2019E forward P/E multiples to derive a value for the different business segments, including the parent segment. We relied on a peer multiple of 18.0x, in line with current consensus expectations for 2019 forward P/E ratio utilities. We apply a 2x premium to NSPM, NSPW, and PSCo given the favorable regulatory environment in both subsidiaries' jurisdictions, as well as meaningful capex growth. We valued apply an in line multiple for SPS. We see this multiple as appropriate as this subsidiary has meaningful growth opportunities, but suffers from regulatory drag given historical test years, which prevent timely recovery. Downside risks to our investment thesis are interest rate increases, regulatory risk such as lower authorized ROEs or less favorable riders/trackers for renewables and transmission, execution delays, and weather anomalies.

Analyst Certification



I, Julien Dumoulin-Smith, hereby certify that the views expressed in this research report accurately reflect my personal views about the subject securities and issuers. I also certify that no part of my compensation was, is, or will be, directly or indirectly, related to the specific recommendations or view expressed in this research report.

Special Disclosures



BofA Merrill Lynch is currently acting as financial advisor to DPL Inc, a wholly-owned subsidiary of AES Corp, in connection with its proposed sale of the generation and related assets for various AES Ohio facilities (the "Peaker Assets") to Kimura Power LLC, which was announced on December 15, 2017.

BofA Merrill Lynch is currently acting as financial advisor to SMC Global Power Holdings Corp in connection with its acquisition of 100% interest in Masin-AES Pte Ltd, which was announced on 18 December 2017.

Important Disclosures



Equity Investment Rating Distribution: Alternative Energy Group (as of 31 Dec 2017)

Coverage Universe	Count	Percent	Inv. Banking Relationships*	Count	Percent
Buy	4	66.67%	Buy	3	75.00%
Hold	2	33.33%	Hold	2	100.00%
Sell	0	0.00%	Sell	0	0.00%
Equity Investment Rating Distribution: Utilities Gro	oup (as of 31 Dec 2017)				
Coverage Universe	Count	Percent	Inv. Banking Relationships*	Count	Percent
Buy	64	45.07%	Buy	45	70.31%
Hold	40	28.17%	Hold	28	70.00%
Sell	38	26.76%	Sell	21	55.26%

Equity Investment Rating Distribution: Global Group (as of 31 Dec 2017)

Coverage Universe	Count	Percent	Inv. Banking Relationships*	Count	Percent
Buy	1561	52.31%	Buy	975	62.46%
Hold	646	21.65%	Hold	406	62.85%
Sell	777	26.04%	Sell	372	47.88%

^{*} Issuers that were investment banking clients of BofA Merrill Lynch or one of its affiliates within the past 12 months. For purposes of this Investment Rating Distribution, the coverage universe includes only stocks. A stock rated Neutral is included as a Hold, and a stock rated Underperform is included as a Sell.

FUNDAMENTAL EQUITY OPINION KEY: Opinions include a Volatility Risk Rating, an Investment Rating and an Income Rating. VOLATILITY RISK RATINGS, indicators of potential price fluctuation, are: A - Low, B - Medium and C - High. INVESTMENT RATINGS reflect the analyst's assessment of a stock's: (i) absolute total return potential and (ii) attractiveness for investment relative to other stocks within its Coverage Cluster (defined below). There are three investment ratings: 1 - Buy stocks are expected to have a total return of at least 10% and are the most attractive stocks in the coverage cluster; 2 - Neutral stocks are expected to remain flat or increase in value and are less attractive than Buy rated stocks and 3 - Underperform stocks are the least attractive stocks in a coverage cluster. Analysts assign investment ratings considering, among other things, the 0-12 month total return expectation for a stock and the firm's guidelines for ratings dispersions (shown in the table below). The current price objective for a stock should be referenced to better understand the total return expectation at any given time. The price objective reflects the analyst's view of the potential price appreciation (depreciation).

Investment rating	Total return expectation (within 12-month period of date of initial rating)	Ratings dispersion guidelines for coverage cluster*
Buy	≥ 10%	≤ 70%
Neutral	≥ 0%	≤ 30%
Underperform	N/A	≥ 20%

^{*} Ratings dispersions may vary from time to time where BofA Merrill Lynch Research believes it better reflects the investment prospects of stocks in a Coverage Cluster.

INCOME RATINGS, indicators of potential cash dividends, are: 7 - same/higher (dividend considered to be secure), 8 - same/lower (dividend not considered to be secure) and 9 - pays no cash dividend. Coverage Cluster is comprised of stocks covered by a single analyst or two or more analysts sharing a common industry, sector, region or other classification(s). A stock's coverage cluster is included in the most recent BofA Merrill Lynch report referencing the stock.

Important Disclosures



Price charts for the securities referenced in this research report are available at http://pricecharts.baml.com, or call 1-800-MERRILL to have them mailed.

MLPF&S or one of its affiliates acts as a market maker for the equity securities recommended in the report: AES Corporation, Amer Elec Power, Consolidated Edison, DTE Energy, Entergy, Eversource Energy, Exelon Corp., Pattern Energy, Xcel Energy Inc.

MLPF&S or an affiliate was a manager of a public offering of securities of this issuer within the last 12 months: Amer Elec Power, DTE Energy, Eversource Energy, Exelon Corp., Pattern Energy.

The issuer is or was, within the last 12 months, an investment banking client of MLPF&S and/or one or more of its affiliates: AES Corporation, Amer Elec Power, Consolidated Edison, DTE Energy, Entergy, Eversource Energy, Exelon Corp., Pattern Energy, Xcel Energy Inc.

MLPF&S or an affiliate has received compensation from the issuer for non-investment banking services or products within the past 12 months: AES Corporation, Amer Elec Power, Consolidated Edison, DTE Energy, Entergy, Eversource Energy, Exelon Corp., Pattern Energy, Xcel Energy Inc.

The issuer is or was, within the last 12 months, a non-securities business client of MLPF&S and/or one or more of its affiliates: AES Corporation, Amer Elec Power, Consolidated Edison, DTE Energy, Entergy, Eversource Energy, Exelon Corp., Pattern Energy, Xcel Energy Inc.

An officer, director or employee of MLPF&S or one of its affiliates is an officer or director of this issuer: Amer Elec Power.

MLPF&S or an affiliate has received compensation for investment banking services from this issuer within the past 12 months: Amer Elec Power, Consolidated Edison, DTE Energy, Entergy, Eversource Energy, Exelon Corp., Pattern Energy, Xcel Energy Inc.

MLPF&S or an affiliate expects to receive or intends to seek compensation for investment banking services from this issuer or an affiliate of the issuer within the next three months: AES Corporation, Amer Elec Power, DTE Energy, Eversource Energy, Exelon Corp., Pattern Energy.

MLPF&S together with its affiliates beneficially owns one percent or more of the common stock of this issuer. If this report was issued on or after the 9th day of the month, it reflects the ownership position on the last day of the previous month. Reports issued before the 9th day of a month reflect the ownership position at the end of the second month preceding the date of the report: AES Corporation, Amer Elec Power, DTE Energy, Entergy.

MLPF&S or one of its affiliates is willing to sell to, or buy from, clients the common equity of the issuer on a principal basis: AES Corporation, Amer Elec Power, Consolidated Edison, DTE Energy, Entergy, Eversource Energy, Exelon Corp., Pattern Energy, Xcel Energy Inc.

The issuer is or was, within the last 12 months, a securities business client (non-investment banking) of MLPF&S and/or one or more of its affiliates: AES Corporation, Amer Elec Power, Consolidated Edison, DTE Energy, Entergy, Eversource Energy, Exelon Corp., Pattern Energy, Xcel Energy Inc.

BofA Merrill Lynch Research Personnel (including the analyst(s) responsible for this report) receive compensation based upon, among other factors, the overall profitability of Bank of America Corporation, including profits derived from investment banking. The analyst(s) responsible for this report may also receive compensation based upon, among other factors, the overall profitability of the Bank's sales and trading businesses relating to the class of securities or financial instruments for which such analyst is responsible.



Prices are indicative and for information purposes only. Except as otherwise stated in the report, for the purpose of any recommendation in relation to: (i) an equity security, the price referenced is the publicly traded price of the security as of close of business on the day prior to the date of the report or, if the report is published during intraday trading, the price referenced is indicative of the traded price as of the date and time of the report; or (ii) a debt security (including equity preferred and CDS), prices are indicative as of the date and time of the report and are from various sources including Bank of America Merrill Lynch trading desks.

Officers of MLPF&S or one or more of its affiliates (other than research analysts) may have a financial interest in securities of the issuer(s) or in related investments.

BofA Merrill Lynch Global Research policies relating to conflicts of interest are described at http://go.bofa.com/coi.

"BofA Merrill Lynch" includes Merrill Lynch, Pierce, Fenner & Smith Incorporated ("MLPF&S") and its affiliates. Investors should contact their BofA Merrill Lynch representative or Merrill Lynch Global Wealth Management financial advisor if they have questions concerning this report.

"BofA Merrill Lynch" and "Merrill Lynch" are each global brands for BofA Merrill Lynch Global Research.

Information relating to Non-US affiliates of BofA Merrill Lynch and Distribution of Affiliate Research Reports:

MLPF&S distributes, or may in the future distribute, research reports of the following non-US affiliates in the US (short name: legal name, regulator): Merrill Lynch (South Africa): Merrill Lynch (South Africa): Merrill Lynch (FCA) and the Prudential Regulation Authority (PRA); Merrill Lynch (Australia): Merrill Lynch Equities (Australia) Limited, regulated by the Australian Securities and Investments Commission; Merrill Lynch (Hong Kong): Merrill Lynch (Asia Pacific) Limited, regulated by the Hong Kong Securities and Futures Commission (HKSFC); Merrill Lynch (Singapore): Merrill Lynch (Singapore) Pte Ltd, regulated by the Monetary Authority of Singapore (MAS); Merrill Lynch (Canada): Merrill Lynch Canada Inc, regulated by the Investment Industry Regulatory Organization of Canada; Merrill Lynch (Mexico): Merrill Lynch Mexico, SA de CV, Casa de Bolsa, regulated by the Comisión Nacional Bancaria y de Valores; Merrill Lynch (Argentina): Merrill Lynch Argentina SA, regulated by Comisión Nacional de Valores; Merrill Lynch (Indus): Merrill Lynch (

This research report: has been approved for publication and is distributed in the United Kingdom (UK) to professional clients and eligible counterparties (as each is defined in the rules of the FCA and the PRA) by MLI (UK) and Bank of America Merrill Lynch International Limited, which are authorized by the PRA and regulated by the FCA and the PRA, and is distributed in the UK to retail clients (as defined in the rules of the FCA and the PRA) by Merrill Lynch International Bank Limited, London Branch, which is authorized by the Central Bank of Ireland and subject to limited regulation by the FCA and PRA - details about the extent of our regulation by the FCA and PRA are available from us on request; has been considered and distributed in Japan by Merrill Lynch (Japan), a registered securities dealer under the Financial Instruments and Exchange Act in Japan; is issued and distributed in Hong Kong by Merrill Lynch (Rong) which is regulated by HKSFC is issued and distributed in Taiwan by Merrill Lynch (Taiwan); is issued and distributed in India by DSP Merrill Lynch (India); and is issued and distributed in Singapore to institutional investors and/or accredited investors (each as defined under the Financial Advisers Regulations) by Merrill Lynch International Bank Limited (Merchant Bank) (MLIBLMB) and Merrill Lynch (Singapore) (Company Registration Nos F 06872E and 198602883D respectively). MLIBLMB and Merrill Lynch (Singapore) are regulated by MAS. Bank of America N.A., Australian Branch (ARBN 064 874 531), AFS License 412901 (BANA Australia) and Merrill Lynch Equities (Australia) Limited (ABN 65 006 276 795), AFS License 235132 (MLEA) distributed this report in Australia only to 'Wholesale' clients as defined by s.7616 of the Corporations Act 2001. With the exception of BANA Australian Prudential Regulation Authority. No approval is required for publication or distribution of this report in Brazil and its local distribution is by Merrill Lynch (Brazil) in accordance with applicable regulations. Merrill Lynch (DIF



This research report has been prepared and issued by MLPF&S and/or one or more of its non-US affiliates. MLPF&S is the distributor of this research report in the US and accepts full responsibility for research reports of its non-US affiliates distributed to MLPF&S clients in the US. Any US person receiving this research report and wishing to effect any transaction in any security discussed in the report should do so through MLPF&S and not such foreign affiliates. Hong Kong recipients of this research report should contact Merrill Lynch (Asia Pacific) Limited in respect of any matters relating to dealing in securities or provision of specific advice on securities or any other matters arising from, or in connection with, this report. Singapore recipients of this research report should contact Merrill Lynch International Bank Limited (Merchant Bank) and/or Merrill Lynch (Singapore) Pte Ltd in respect of any matters arising from, or in connection with, this research report.

General Investment Related Disclosures:

Taiwan Readers: Neither the information nor any opinion expressed herein constitutes an offer or a solicitation of an offer to transact in any securities or other financial instrument. No part of this report may be used or reproduced or quoted in any manner whatsoever in Taiwan by the press or any other person without the express written consent of BofA Merrill Lynch.

This document provides general information only, and has been prepared for, and is intended for general distribution to, BofA Merrill Lynch clients. Neither the information nor any opinion expressed constitutes an offer or an invitation to make an offer, to buy or sell any securities or other financial instrument or any derivative related to such securities or instruments (e.g., options, futures, warrants, and contracts for differences). This document is not intended to provide personal investment advice and it does not take into account the specific investment objectives, financial situation and the particular needs of, and is not directed to, any specific person(s). This document and its content do not constitute, and should not be considered to constitute, investment advice for purposes of ERISA, the US tax code, the Investment Advisers Act or otherwise. Investors should seek financial advice regarding the appropriateness of investing in financial instruments and implementing investment strategies discussed or recommended in this document and should understand that statements regarding future prospects may not be realized. Any decision to purchase or subscribe for securities in any offering must be based solely on existing public information on such security or the information in the prospectus or other offering document issued in connection with such offering, and not on this document.

Securities and other financial instruments referred to herein, or recommended, offered or sold by BofA Merrill Lynch, are not insured by the Federal Deposit Insurance Corporation and are not deposits or other obligations of any insured depository institution (including, Bank of America, N.A.). Investments in general and, derivatives, in particular, involve numerous risks, including, among others, market risk, counterparty default risk and liquidity risk. No security, financial instrument or derivative is suitable for all investors. In some cases, securities and other financial instruments may be difficult to value or sell and reliable information about the value or risks related to the security or financial instrument may be difficult to obtain. Investors should note that income from such securities and other financial instruments, if any, may fluctuate and that price or value of such securities and instruments may rise or fall and, in some cases, investors may lose their entire principal investment. Past performance is not necessarily a guide to future performance. Levels and basis for taxation may change.

This report may contain a short-term trading idea or recommendation, which highlights a specific near-term catalyst or event impacting the issuer or the market that is anticipated to have a short-term price impact on the equity securities of the issuer. Short-term trading ideas and recommendations are different from and do not affect a stock's fundamental equity rating, which reflects both a longer term total return expectation and attractiveness for investment relative to other stocks within its Coverage Cluster. Short-term trading ideas and recommendations may be more or less positive than a stock's fundamental equity rating.

BofA Merrill Lynch is aware that the implementation of the ideas expressed in this report may depend upon an investor's ability to "short" securities or other financial instruments and that such action may be limited by regulations prohibiting or restricting "shortselling" in many jurisdictions. Investors are urged to seek advice regarding the applicability of such regulations prior to executing any short idea contained in this report.



Foreign currency rates of exchange may adversely affect the value, price or income of any security or financial instrument mentioned in this report. Investors in such securities and instruments, including ADRs, effectively assume currency risk.

UK Readers: The protections provided by the U.K. regulatory regime, including the Financial Services Scheme, do not apply in general to business coordinated by BofA Merrill Lynch entities located outside of the United Kingdom. BofA Merrill Lynch Global Research policies relating to conflicts of interest are described at http://go.bofa.com/coi.

MLPF&S or one of its affiliates is a regular issuer of traded financial instruments linked to securities that may have been recommended in this report. MLPF&S or one of its affiliates may, at any time, hold a trading position (long or short) in the securities and financial instruments discussed in this report.

BofA Merrill Lynch, through business units other than BofA Merrill Lynch Global Research, may have issued and may in the future issue trading ideas or recommendations that are inconsistent with, and reach different conclusions from, the information presented in this report. Such ideas or recommendations reflect the different time frames, assumptions, views and analytical methods of the persons who prepared them, and BofA Merrill Lynch is under no obligation to ensure that such other trading ideas or recommendations are brought to the attention of any recipient of this report.

In the event that the recipient received this information pursuant to a contract between the recipient and MLPF&S for the provision of research services for a separate fee, and in connection therewith MLPF&S may be deemed to be acting as an investment adviser, such status relates, if at all, solely to the person with whom MLPF&S has contracted directly and does not extend beyond the delivery of this report (unless otherwise agreed specifically in writing by MLPF&S). If such recipient uses the services of MLPF&S in connection with the sale or purchase of a security referred to herein, MLPF&S may act as principal for its own account or as agent for another person. MLPF&S is and continues to act solely as a broker-dealer in connection with the execution of any transactions, including transactions in any securities referred to herein.

Copyright and General Information regarding Research Reports:

Copyright 2018 Bank of America Corporation. All rights reserved. iQmethod, iQmethod 2.0, iQprofile, iQtoolkit, iQworks are service marks of Bank of America Corporation. iQanalytics®, iQcustom®, iQdatabase® are registered service marks of Bank of America Corporation. This research report is prepared for the use of BofA Merrill Lynch clients and may not be redistributed, retransmitted or disclosed, in whole or in part, or in any form or manner, without the express written consent of BofA Merrill Lynch. BofA Merrill Lynch Global Research reports are distributed simultaneously to internal and client websites and other portals by BofA Merrill Lynch and are not publicly-available materials. Any unauthorized use or disclosure is prohibited. Receipt and review of this research report constitutes your agreement not to redistribute, retransmit, or disclose to others the contents, opinions, conclusion, or information contained in this report (including any investment recommendations, estimates or price targets) without first obtaining expressed permission from an authorized officer of BofA Merrill Lynch.

Materials prepared by BofA Merrill Lynch Global Research personnel are based on public information. Facts and views presented in this material have not been reviewed by, and may not reflect information known to, professionals in other business areas of BofA Merrill Lynch, including investment banking personnel. BofA Merrill Lynch has established information barriers between BofA Merrill Lynch Global Research and certain business groups. As a result, BofA Merrill Lynch does not disclose certain client relationships with, or compensation received from, such issuers in research reports. To the extent this report discusses any legal proceeding or issues, it has not been prepared as nor is it intended to express any legal conclusion, opinion or advice. Investors should consult their own legal advisers as to issues of law relating to the subject matter of this report. BofA Merrill Lynch Global Research personnel's knowledge of legal proceedings in which any BofA Merrill Lynch entity and/or its directors, officers and employees may be plaintiffs, defendants, co-defendants or co-plaintiffs with or involving issuers mentioned in this report is based on public information. Facts and views presented in this material that relate to any such proceedings have not been reviewed by, discussed with, and may not reflect information known to, professionals in other business areas of BofA Merrill Lynch in connection with the legal proceedings or matters relevant to such proceedings.



This report has been prepared independently of any issuer of securities mentioned herein and not in connection with any proposed offering of securities or as agent of any issuer of any securities. None of MLPF&S, any of its affiliates or their research analysts has any authority whatsoever to make any representation or warranty on behalf of the issuer(s). BofA Merrill Lynch Global Research policy prohibits research personnel from disclosing a recommendation, investment rating, or investment thesis for review by an issuer prior to the publication of a research report containing such rating, recommendation or investment thesis.

Any information relating to the tax status of financial instruments discussed herein is not intended to provide tax advice or to be used by anyone to provide tax advice. Investors are urged to seek tax advice based on their particular circumstances from an independent tax professional.

The information herein (other than disclosure information relating to BofA Merrill Lynch and its affiliates) was obtained from various sources and we do not guarantee its accuracy. This report may contain links to third-party websites. BofA Merrill Lynch is not responsible for the content of any third-party website or any linked content contained in a third-party website. Content contained on such third-party websites is not part of this report and is not incorporated by reference into this report. The inclusion of a link in this report does not imply any endorsement by or any affiliation with BofA Merrill Lynch. Access to any third-party website is at your own risk, and you should always review the terms and privacy policies at third-party websites before submitting any personal information to them. BofA Merrill Lynch is not responsible for such terms and privacy policies and expressly disclaims any liability for them.

Subject to the quiet period applicable under laws of the various jurisdictions in which we distribute research reports and other legal and BofA Merrill Lynch policy-related restrictions on the publication of research reports, fundamental equity reports are produced on a regular basis as necessary to keep the investment recommendation current.

Certain outstanding reports may contain discussions and/or investment opinions relating to securities, financial instruments and/or issuers that are no longer current. Always refer to the most recent research report relating to an issuer prior to making an investment decision.

In some cases, an issuer may be classified as Restricted or may be Under Review or Extended Review. In each case, investors should consider any investment opinion relating to such issuer (or its security and/or financial instruments) to be suspended or withdrawn and should not rely on the analyses and investment opinion(s) pertaining to such issuer (or its securities and/or financial instruments) nor should the analyses or opinion(s) be considered a solicitation of any kind. Sales persons and financial advisors affiliated with MLPF&S or any of its affiliates may not solicit purchases of securities or financial instruments that are Restricted or Under Review and may only solicit securities under Extended Review in accordance with firm policies.

Neither BofA Merrill Lynch nor any officer or employee of BofA Merrill Lynch accepts any liability whatsoever for any direct, indirect or consequential damages or losses arising from any use of this report or its contents.